# Actario: A Framework for Reasoning About Actor Systems

Shohei Yasutake

Tokyo Institute of Technology yasutake@psg.cs.titech.ac.jp Takuo Watanabe

Tokyo Institute of Technology takuo@acm.org

# Abstract

The two main characteristics of the Actor model are asynchronous message passing and dynamic system topology. The latter relies on the on-the-fly creation of actor names that often complicates the formal treatment of systems described in the Actor model. In this paper, we introduce Actario, a formalization of the Actor model in Coq. Actario incorporates a name creation mechanism that is formally proved to generate a consistent set of actor names. The mechanism helps proper handling of names in modeling and reasoning about actor-based systems. Actario also provides a code extraction mechanism that generates Erlang programs.

*Categories and Subject Descriptors* F.3.2 [*Logics and Meanings of Programs*]: Specifying and Verifying and Reasoning about Programs—Mechanical verification

General Terms Actors, Formal Models

*Keywords* Actor Model, Formalization, Actario, Coq, Erlang

# 1. Introduction

The Actor model[3] is a kind of concurrent computation model, in which a system is expressed as a collection of autonomous computing entities called actors that communicate each other only with asynchronous messages. On receiving a message, an actor may (1) send messages to other actors (or itself) whose names are known to the sender, (2) create new actors and (3) change its behavior for the next message.

Starting from the 1970s, the Actor model and its variations such as concurrent objects[15] have a long research history. They are today regarded as popular high-level abstractions for concurrent and parallel programming used in some industrial strength language and libraries such as

AGERE!@SPLASH, Oct., 2015, Pittsburgh, PA, USA

Copyright © 20yy ACM 978-1-nnnn-nnnn-n/yy/mm...\$15.00. http://dx.doi.org/10.1145/nnnnnnnn Erlang[7], Scala[10] and Akka[4]. Because of this situation, establishing a mechanized formal verification method for actor-based systems is a pressing issue.

Several methods and systems for formally verifying actor-based systems have been presented recently. Rebeca[11] is a modeling language that allows model-checking. For deductive verification using proof assistants, formalizations using Athena[9] and Coq[8] have been presented.

A *name*<sup>1</sup> in the Actor model is a unique conceptual location associated with each actor. The concept of *name uniqueness* denotes that each name uniquely refers an actor and each actor should be referred by a single name. In the implementations of actor systems including Erlang, Scala, and Akka, naming of actors is implicit; we don't need to manually assign a fresh name to a newly created actor. The name uniquness may be broken if the naming is explicit in complex systems. Implicit naming, however, might complicate the formal treatment of actor-based systems. Thus, some formalization adopts explicit naming.

In this paper, we propose Actario[1], a Coq framework for implementing and verifying actor-based systems. The framework (1) supports Erlang-like notation for describing an actor system, (2) allows verifying desired properties of the system using the proof mechanism in Coq, and (3) generates executable Erlang code from the system description.

To be close to realistic actor languages and libraries, we designed Actario to support implicit naming. This is the main difference between our formalization and formalizations using Athena[9] or Coq[8]. The naming mechanism behind the scene is formally proved to satisfy the name uniqueness. We also proved other properties including the persistence of actors and messages. The proof scripts of these properties are available in the GitHub repository of Actario[1].

The layout of the rest of this paper is as follows. The next section describes the overview of Actario. In Section 3, we give the operational semantics of the Actor model formalized in Actario. Section 4 outlines the proof of the uniqueness property on dynamically generated names. In Section 5, we discuss fairness properties formalized in Actario. The code extraction mechanism is described in Section 6. Finally,

Permission to make digital or hard copies of all or part of this work for personal or classroom use is granted without fee provided that copies are not made or distributed for profit or commercial advantage and that copies bear this notice and the full citation on the first page. Copyrights for components of this work owned by others than ACM must be honored. Abstracting with credit is permitted. To copy otherwise, or republish, to post on servers or to redistribute to lists, requires prior specific permission and/or a fee. Request permissions from permissions@acm.org.

<sup>&</sup>lt;sup>1</sup> The term *mail address* is used in some other literature.

Section 7 overviews related work and Section 8 concludes the paper.

# 2. Overview of Actario

# 2.1 Programming in Actario

Actario is a Coq framework for defining and verifying actorbased systems. A typical workflow using Actario is as follows.

- 1. Describe an actor system using types and notations defined in the framework.
- 2. Specify and verify desired properties of the system.
- 3. Extract the Erlang version of the system using the code extraction mechanism of Coq.

Note that Actario does not provide a dedicated language for describing actor systems. The framework offers a set of Coq vocabularies (types and notations described in Section 2.2) for that purpose.

**Example:** Recursive Factorial System We use a simple example to illustrate a system description in Actario. Figure 1 shows the definition of an actor system that implements the continuation-passing style factorial function adapted from [3]. In this definition, the function factorial\_system sets up a system that initially consists of a single factorial actor whose behavior is defined as factorial\_behv. The actor can receive a tuple of a natural number and the name of a *customer* actor (cust) that is intended to receive the result. If the first component of tuple is more than zero, *i.e.*, it matches the successor pattern S n, the actor creates a new continuation actor (cont) and recursively sends itself a pair of n and cont. The behavior of continuation actors is specified as factorial\_cont\_behv.

# 2.2 Types and Notations

# 2.2.1 Types

Figure 2 shows the inductively defined type of messages delivered among actors, each of whose constructors corresponds to a kind of messages. In the current version of Actario, a message may be empty, an actor name, a value of basic types (Boolean, natural number or string), or a tuple of two messages.

Figure 3 defines two mutually coinductive types: actions and behavior. They specify sequences of actions performed by actors and behaviors of actors respectively. Each constructor of actions corresponds to a single action embedded in an action sequence as follows.

- new b f creates a new actor with initial behavior b and applies f to the name of the created actor. Then continues to the action sequence that f returns.
- send  $n \ m \ \alpha$  sends message m to the actor with name n and then continues to action sequence  $\alpha$ .

```
1 Definition factorial_cont_behv (val : nat)
2
                                         (cust : name) :=
3
     receive (fun msg \Rightarrow
4
        match msg with
5
         | nat_msg arg \Rightarrow
           cust ! nat_msg (val * arg);
6
7
           become empty_behv
8
         | \_ \Rightarrow become empty_behv
9
        end).
10
   CoFixpoint factorial_behv :=
11
     receive (fun msg \Rightarrow
12
13
        match msg with
         | tuple_msg (nat_msg 0) (name_msg cust) \Rightarrow
14
15
           cust ! nat_msg 1;
16
           become factorial_behv
         | tuple_msg (nat_msg (S n))
17
                        (name_msg cust) \Rightarrow
18
19
            \texttt{cont} \ \leftarrow \ \texttt{new}
20
                      (factorial_cont_behv (S n) cust);
21
           me \leftarrow self:
22
           me ! tuple_msg (nat_msg n)
23
                              (name_msg cont);
           become factorial_behv
24
25
         | \_ \Rightarrow become factorial_behv
        end).
26
27
28 Definition factorial_system (n : nat)
29
                                     (cust : name) :=
     init "factorial" (
30
31
        x \leftarrow new factorial_behv;
32
        x ! tuple_msg (nat_msg n) (name_msg cust);
33
        become empty_behv
34
     ).
```

Figure 1. Recursive Factorial System in Actario

- self f retrieves the name of the actor that executes this action and applies f to it. Then continues to the action sequence that f returns.
- become b sets b as the next behavior of the actor that executes this action. This action should end an action sequence.

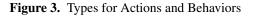
In the Actor model, an actor persists indefinitely. Thus, as shown in Figure 1, that a behavior may have become actions that specify itself or other behaviors eventually recurring to the original one. The reason for using CoFixpoint and defining actions and behavior coinductively is to model such behaviors.

# 2.2.2 Notations

In addition to the types defined above, Actario provides a collection of notations (syntactic sugaring) described in Figure 4. Using the notations, we can write actor behaviors intuitively without being complicated by CPS. Figure 5 com-

```
1 Inductive message : Set :=
2 | empty_msg : message
3 | name_msg : name → message
4 | str_msg : string → message
5 | nat_msg : nat → message
6 | bool_msg : bool → message
7 | tuple_msg : message → message →
message.
```

Figure 2. Message Type



```
1 Notation "n '←' 'new' behv ; cont" :=
2 (new behv (fun n ⇒ cont))
3 (at level 0, cont at level 10).
4 Notation "n '!' m ';' a" :=
5 (send n m a) (at level 0, a at level 10).
6 Notation "me '←' 'self' ';' cont" :=
7 (self (fun me ⇒ cont))
8 (at level 0, cont at level 10).
```

Figure 4. Notations for Actions

new $b$ (fun x $\Rightarrow$	$\texttt{x} \leftarrow \texttt{new} \ b;$
self (fun s $\Rightarrow$	$\texttt{s} \leftarrow \texttt{self};$
send x (name_msg s)	$\texttt{x} \ ! \ (\texttt{name_msg s});$
(become $b'$ )))	$\texttt{become} \ b'$
(a) without notations	(b) with notations

Figure 5. Example Use of Notations

pares the descriptions of a simple action sequence without/with the notations.

1 Inductive name : Set :=
2 | toplevel : string → name
2 | menometed : net > name
3 | menometed : net > name

3 | generated : nat  $\rightarrow$  name  $\rightarrow$  name.



```
1 Record actor := {
2 actor_name : name;
3 remaining_actions : actions;
4 next_num : gen_number
5 }.
```

Figure 7. actor

# 3. Semantics

In this section, we explain the formalization of the operational semantics of the Actor model in Actario. First, for the explanation of formalization of operational semantics, we describe name type, actor type, in\_flight\_message type, and config type. And then, we explain how to formalize the operational semantics in Actario.

#### 3.1 Actor Name

In Actario, actor name is defined as the disjoint sum of the case of an actor with no parent and the case of an actor generated by another actor (Figure 6). We call the actors having no parent *top level actor*. Top level actor represents initial actors in the system. And we call the actors generated by another actor *generated actor*. The name of a generated actor consists of the name of parent actor and the number that the parent actor generated so far. We call the number *generation number*. To keep name uniqueness, we introduce generation number. For more detail about name uniqueness, see Section 4.

## 3.2 Actor

We explain how actor is defined in Actario. Actor consists of its name, sequence of remaining actions, and next generation number to use in generating next child (Figure 7). If remaining actions are only become, the actor is ready for receiving a message.

## 3.3 Messages in Flight

Next, we define in\_flight\_message type which represents messages in flight in the configuration. in\_flight\_message consists of the name of the destination, the name of the sender, and the content of the message (Figure 8).

#### 3.4 Configuration

*configuration* represents a snapshot of the actor system. configuration is used to formulate operational semantics of the

```
1 Record in_flight_message := {
2  to : name;
3  from : name;
4  content : message
5 }.
```

#### Figure 8. in flight message

```
1 Record config := {
2 in_flight_messages :
3 list in_flight_message;
4 actors : list actor
5 }.
```

```
Figure 9. config
```

```
1 Inductive label :=
2 | Receive (to : name) (from : name)
3 (content : message)
4 | Send (from : name) (to : name)
5 (content : message)
6 | New (child : name)
7 | Self (me : name).
```

Figure	10.	label

Actor model. In Actario, a configuration consists of a list of actors and a list of messages in flight.

#### 3.5 Transition Label

Actario formulates operational semantics of the Actor model as labeled transition system, so we define label (Figure 10). The explanations of each label are as follows.

Receive (to : name) (from : name) (content : message) This represents that the actor named to receives the mes-

sage content sent from the actor named from.

```
Send (from : name) (to : name)
```

(content : message)

This represents that the actor named from sends the message content to the actor named to.

New (child : name)

This represents that the actor named child is generated.

Self (me : name)

This represents that the actor named me gets the name itself.

c	$\in$	Configuration	=	$Set(InFlight) \times Set(Actor)$
a	$\in$	Actor	=	<i>Name</i> $\times$ <i>Actions</i> $\times$ $\mathbb{N}$
n	$\in$	Name	::=	toplevel(s)
m	∈	Message	 =	generated $(g, n)$ Name + PrimVal+ Message $\times \cdots \times$ Message
i	∈	InFlight	=	Name × Name × Message
		Behavior	=	$Message \rightarrow Actions$
$\alpha$	$\in$	Actions	::=	
		Label	   ::=   	$\begin{array}{l} new(b,\kappa) \\ self(\kappa) \\ become(b) \\ Receive(n,n,m) \\ Send(n,n,m) \\ New(n) \\ Self(n) \end{array}$
$\kappa$	$\in$	$Name \rightarrow Actions$		
g	$\in$	$\mathbb{N}$		

Figure 11. Configuration

## 3.6 Semantics

We formulate operational semantics of the Actor model as labeled transition system. For the later explanation, we define the symbols as shown in Figure 11.

The labeled transition system used in Actario is defined like Figure 12. The explanations for each of transitions are the followings.

#### RECEIVE

RECEIVE is the transition for Receive label. The actor which is ready to receive a message, in other words, the actor whose remaining actions are only become, receives a message and generate new remaining actions decided by the behavior and the content of the message.

## Send

SEND is the transition for Send label. The actor which want to send a message sends a message, and then the message is added into messages in flight.

#### NEW

NEW is the transition for New label. An actor generates its child actor by the given behavior. And then, do the followings:

- The child actor is added into the configuration. The next generation number of child actor is 0.
- The next generation number of the parent actor increases by 1.
- The child actor is ready to receive a message.

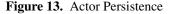
Self

SELF is the transition for Self label. An actor gets the self name and applies it to the continuation.

The definition in Actario is in Appendix A.

$$\begin{array}{ccc} (I \uplus \{(n_{\mathrm{to}}, n_{\mathrm{from}}, m)\}, A \cup \{(n_{\mathrm{to}}, \mathsf{become}(b), g)\}) & \stackrel{\mathsf{Receive}(n_{\mathrm{to}}, n_{\mathrm{from}}, m)}{\rightsquigarrow} & (I, A \cup \{(n_{\mathrm{to}}, b(m), g)\}) & (\mathsf{RECEIVE}) \\ (I, A \cup \{(n_{\mathrm{from}}, \mathsf{send}(n_{\mathrm{to}}, m, \alpha), g)\}) & \stackrel{\mathsf{Send}(n_{\mathrm{from}}, n_{\mathrm{to}}, m)}{\rightsquigarrow} & (I \uplus \{(n_{\mathrm{to}}, n_{\mathrm{from}}, m)\}, A \cup \{(n_{\mathrm{from}}, \alpha, g)\}) & (\mathsf{SEND}) \\ (I, A \cup \{(n, \mathsf{new}(b, \kappa), g)\}) & \stackrel{\mathsf{New}(n')}{\rightsquigarrow} & (I, A \cup \{(n, \kappa(n'), g+1), (n', \mathsf{become}(b), 0)\}) & (\mathsf{NEW}) \\ (I, A \cup \{(n, \mathsf{self}(\kappa), g)\}) & \stackrel{\mathsf{Self}(n)}{\rightsquigarrow} & (I, A \cup \{n, \kappa(n), g\}) & (\mathsf{SELF}) \end{array}$$

Figure 12. labeled transition semantics



```
1 Theorem message_persistence :
     \forall c c' l m (n : nat),
2
3
       n == count_mem m (in_flight_messages c) \rightarrow
       c ~(1)\rightsquigarrow c' \rightarrow
4
       if 1 == Receive (to m) (from m)
5
                          (content m) then
6
7
          count_mem m (in_flight_messages c')
8
                                                == n.-1
9
       else
         if 1 == Send (from m) (to m)
10
                         (content m) then
11
            count_mem m (in_flight_messages c')
12
13
                                                == n.+1
14
       else
          count_mem m (in_flight_messages c') == n.
15
```

Figure 14. Message Persistence

#### 3.7 Actor Persistence and Message Persistence

In this semantics, actor persistence property (the property that actors do not disappear) and message persistence property (the property that messages in flight do not disappear except of receiving) are formally proved. Each of the definitions is shown in Figure 13 and Figure 14. The number of lines of the proofs is less than 100 lines in Actario<sup>2</sup>.

```
<sup>2</sup>https://github.com/amutake/actario/blob/
d9e5084c87e7e0bc630ffa0f96b0b3b49d65fa9a/src/
persistence.v
```

## 4. Name Uniqueness

In programming languages or libraries providing the Actor model such as Erlang or Akka, the system automatically generates actors with fresh names without specifying the name explicitly by the programmer. In Actario, the proposition that all actor names in the configuration are not duplicate by any transitions is proved.

To prove, we define an invariant about actor names preserved between any transitions. It is named *trans invariant*. The trans invariant consists of the following three predicates for configuration.

```
trans_invariant(c) := chain(c) \land gen_fresh(c) \land no_dup(c)
```

The brief explanations of chain, gen\_fresh, and no\_dup are followings:

#### chain

For each actor in the configuration, if the actor is generated by another actor, then the parent actor is also in the configuration.

gen\_fresh

For each actor in the configuration, actor name genereted by the actor in the next is fresh.

no\_dup

For all actor name in the configuration are unique.

## 4.1 Functions

Before starting the explanation and the proof, we define some functions used in this section.

```
actors : Configuration \rightarrow Set(Actor)
```

actors returns the set of actors in the given configuration.

parent: Actor o Actor

parent returns the parent actor of the given actor. If the given actor is toplevel actor, the function returns nothing.

```
\texttt{gen_number}: \textit{Actor} \to \mathbb{N}
```

gen\_number returns generated number of the name of

the given actor. If the given actor is toplevel actor, the function returns nothing.

 $\texttt{next\_number}: \textit{Actor} \to \mathbb{N}$ 

next\_number returns next generation number of the given actor.

name: Actor 
ightarrow Name

name returns the name of the given actor.

 $names: Set(Actor) \rightarrow Set(Name)$ 

names returns names of the given set of actors.

## 4.2 Chain Property

We define a predicate of configuration, called chain. chain is the predicate that, for each actor in the given configuration, if it is generated by another actor, the parent actor is also in the configuration. chain is defined as the following.

 $\begin{aligned} \texttt{chain}(c) &:= \\ \forall a \in \texttt{actors}(c), \forall p, p = \texttt{parent}(a) \Rightarrow p \in \texttt{actors}(c) \end{aligned}$ 

Then, we can prove *chain preservation property* that chain is preserved between any transitions. The proof is by case analysis on the label. chain is decided by only actor names, and the transition which have a possibility to change the names in the configuration is only NEW transition. Therefore, we consider only the case of NEW transition.

LEMMA 1. chain preservation

$$\forall c, c' \in Configuration, \forall l \in Label, \\ chain(c) \land c \stackrel{l}{\rightsquigarrow} c' \Rightarrow chain(c') \end{cases}$$

#### 4.3 Gen Fresh Property

We define gen\_fresh predicate that, for each actor in the configuration, the name of its child is always fresh. The definition of gen\_fresh is complicated a little. We translate the proposition that next generated name is fresh to the following.

$$\begin{array}{l} \texttt{gen\_fresh}(c) := \\ \forall a \in \texttt{actors}(c), \forall p \in \texttt{actors}(c), p = \texttt{parent}(a) \Rightarrow \\ \texttt{gen\_number}(a) < \texttt{next\_number}(p) \end{array}$$

It is guaranteed that the actor name generated in the next is fresh if satisfying gen\_fresh predicate by the relation of next generation numbers and actor names. However, the actor name generated after the next is not always fresh name. For example, if there are two actors (A and B) that have the same name and the same next generation number and actor A generates a child actor and actor B generates a child actor, although gen\_fresh holds, these child actors have the same name. Furthermore, if the parent of the actor A does not exist in the configuration and the parent of the parent exists in the configuration, and the parent of the parent actor generates an actor and it also generates an actor, then the name is possible to have the same as A's one. Thus, to prove *gen fresh preservation* proposition that gen\_fresh is preserved between transitions, it is necessary to use chain and no\_dup as hypotheses.

#### LEMMA 2. gen fresh preservation

$$\begin{array}{l} \forall c,c' \in \textit{Configuration}, \forall l \in \textit{Label}, \\ \textit{chain}(c) \land \textit{gen\_fresh}(c) \land \textit{no\_dup}(c) \land c \xrightarrow{l} c' \Rightarrow \\ \textit{gen\_fresh}(c') \end{array}$$

#### 4.4 No Dup Property

We define no\_dup predicate that all actor names in the given configuration are unique. This is the property we have to prove. no\_dup is defined as the following.

$$\texttt{no\_dup}(c) := \ orall a \in \texttt{actors}(c), \texttt{name}(a) \notin \texttt{names}(\texttt{actors}(c) \setminus \{a\})$$

We proved *no dup preservation* property defined as the following. It represents that if the actor names in the configuration is not duplicate and the next generated actor name is fresh, then no\_dup holds in the next configuration.

LEMMA 3. no dup preservation

$$\forall c, c' \in Configuration, \forall l \in Label, \\ gen_fresh(c) \land no\_dup(c) \land c \xrightarrow{l} c' \Rightarrow no\_dup(c')$$

## 4.5 **Proof of Name Uniqueness Property**

Then, we start to prove name uniqueness. First, we prove trans invariant preservation that trans invariant is preserved between transitions. This is obvious by chain preservation, gen fresh preservation and no dup preservation.

LEMMA 4. trans invariant preservation

$$\forall c, c' \in Configuration, \forall l \in Label, \\ trans_invariant(c) \land c \stackrel{l}{\rightsquigarrow} c' \Rightarrow \\ trans_invariant(c')$$

Next, we prove that if trans invariant holds in initial configuration, trans invariant holds after arbitrary transitions.

LEMMA 5. trans invariant preservation star

$$\begin{aligned} \forall c,c' \in \textit{Configuration}, \forall l \in \textit{Label}, \\ \textit{trans\_invariant}(c) \land c \overset{l}{\leadsto} \star c' \Rightarrow \\ \textit{trans\_invariant}(c') \end{aligned}$$

 $c \xrightarrow{l} \star c'$  represents reflexive transitive closure of transition. The proof is by induction of reflexive transitive closure of transition and trans invariant preservation.

Finally, we can prove name uniqueness.

THEOREM 1. name uniqueness

$$\begin{aligned} \forall c, c' \in \textit{Configuration}, \forall l \in \textit{Label}, \\ \textit{trans_invariant}(c) \land c \overset{l}{\leadsto} \star c' \Rightarrow \textit{no\_dup}(c') \end{aligned}$$

This is obvious by trans invariant preservation star because no\_dup is in trans\_invariant.

# 5. Fairness

fairness is a property that reception of a message does not delay infinitely. There are two variants of fairness property, weak fairness and strong fairness. Weak fairness is that if an actor is infinitely always ready to receive the message, the message is eventually received. Strong fairness is that if an actor is infinitely often ready to receive the message, the message is eventually received. The Actor model satisfies strong fairness. We have not proved any properties using strong fairness yet, but for a case study, we explain how to define strong fairness in Actario.

## 5.1 Transition Path

Generally, fairness is represented in using operators of temporal logic. We have to encode temporal logic because Coq does not support temporal logic. We use transition path, which represents transition sequence of configuration, to define fairness as a predicate of transition path. This method is used in Appl $\pi$  [2].

We define transition path as a function of  $\mathbb{N}$  to option config. In this definition,  $\mathbb{N}$  represents the number of transitions from initial configuration and the reason why the return value is wrapped with option is that it may be no more transitions.

1 Definition path := nat  $\rightarrow$  option config.

And we define the predicate that the given path is correct transition path.

```
1 Definition is_transition_path
2 (p : path) : Prop :=
3 \forall n,
4 (\forall c, p n = Some c \rightarrow
5 (\exists c' 1, p (S n) = Some c' /\
6 c ~(1)\rightsquigarrow c') \/
7 p (S n) = None) /\
8 (p n = None \rightarrow p (S n) = None).
```

# 5.2 Enabled

We define the predicate that the transition from the given configuration with the given label is possible, called enabled. In Actario, enabled is defined as there exists a configuration after transitioning from the configuration with the label, as follows.

```
1 Definition enabled (c : config)

2 (1 : label) : Prop :=

3 \exists c', c ~(1)\rightsquigarrow c'.
```

## 5.3 Infinitely Often Enabled

We define the predicate that the transition is infinitely often enabled in the transition path. It is named infinitely often enabled.

```
1 Definition infinitely_often_enabled
2 (l : label) (p : path) : Prop :=
3 \forall n c, p n = Some c \rightarrow
4 enabled c l \rightarrow
5 \exists m c', m > n /\
6 p m = Some c' /\
7 enabled c' l.
```

# 5.4 Eventually Processed

We define eventually processed that is the predicate of label and transition path. It represents that the transition with the label is processed eventually in the path. It is defined as follows.

1 Definition eventually\_processed 2 (l : label) (p : path) : Prop := 3  $\exists$  n c c', 4 p n = Some c /\ 5 p (S n) = Some c' /\ 6 c ~(l)  $\leftrightarrow$  c'.

## 5.5 Definition of Fairness

Then we can define fairness predicate for transition path. For the given transition path and for each label, if infinitely often enabled holds, then eventually processed holds. is postfix of predicate is used for representing 'infinite'. If is postfix of is not used, the transition may not be processed after the transition is processed although the transition is processed in whole the path. To prevent it, if inifinitely often enabled holds then eventually processed holds for arbitrary postfix path by using is postfix path.

```
1 Definition is_postfix_of
2 (p' p : path) : Prop :=
3 ∃ n, (∀ m, p' m = p (m + n)).
4
5 Definition fairness : Prop :=
6 ∀ p p', is_postfix_of p' p →
7 (∀ 1,
8 infinitely_often_enabled l p' →
9 eventually_processed l p').
```

# 6. Extraction

Extraction is a Coq feature which enables to convert Coq programs to the programs of other languages. Normal Coq can extract programs to OCaml, Haskell, and Scheme. If

```
1 (* Inductive nat := *)

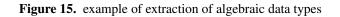
2 (* | 0 : nat *)

3 (* | S : nat \rightarrow nat. *)

4

5 0 (* \Rightarrow {o} *)

6 S (S (S 0)) (* \Rightarrow {s, {s, o}} *)
```



```
1 CoFixpoint behvA :=
     receive (fun msg \Rightarrow
2
        match msg with
3
4
           | name_msg sender \Rightarrow
             me \leftarrow self;
5
             sender ! name_msg me;
6
7
             become behvA
           | \Rightarrow
8
9
             child \leftarrow new behvB;
             child ! msg;
10
             become behvA
11
        end)
12
```

Figure 16. Extraction example: Actario code

we want to extract to other languages or use custom extraction algorithm, we have to implement it as plugins or patches. Actario has custom extraction mechanism for the programs using Actario. It can extract to Erlang. In Actario, ActorExtraction command is defined for extracting actor systems. It is used like traditional Extraction command.

#### 6.1 Data Types

Values of algebraic data types are extracted to a tuple with the label. Value constructor is extracted to a label, and arguments are extracted to the second and the following elements of the tuple. Figure 15 is an example of extraction of the natural number type.

However, actions of actors, for example, send, new, self, become and behavior are implemented as value constructor of actions and behavior type We handle these constructors as special to generate the corresponding syntax of Erlang.

For example, Actario code shown in Figure 16 is extracted to Erlang code shown in Figure 17.

#### 6.2 Name

In Actario, a programmer does not make actor names from constructors, so that all of actor names are in variables. Therefore, all of actor names in extracted code are variables. These variables are bound by values of name type in Actario, but in Erlang, these variables are bound by process ids.

```
1 behvA() \rightarrow
     receive Msg 
ightarrow case Msg of
2
3
        {name_msg, Sender} 
ightarrow
           Me = self(),
4
           Sender ! {name_msg, Me},
5
6
           behvA()
7
          \rightarrow
           Child = spawn(fun() \rightarrow behvB() end),
8
9
           Child ! Msg
           behvA()
10
11
     end.
```

Figure 17. Extraction example: Erlang code

#### 6.3 Execution

The program extracted by Actario is impossible to execute by itself. So Actario's programmers have to write executor to execute the extracted Actor system in Erlang. For example, we consider factorial system described in Section 2.

factorial\_system is extracted to the following Erlang code.

```
1 factorial_system(N, Parent) →
2 X = spawn(fun() →
3 factorial_behv()
4 end),
5 X ! {tuple_msg, {nat_msg, N},
6 {name_msg, Parent}},
7 empty_behv().
```

To execute this, we have to write executor like Figure 18. nat2int and int2nat are auxiliary functions for converting Coq's natural number and Erlang's integer.

### 6.4 Future Work for Erlang Extraction

Currently, it is not proved that the extraction mechanism does not change the meanings of Actario programs and Erlang programs and properties such as name uniqueness. In order to show these properties, we have to formalize Erlang in Coq and extraction mechanism, write extraction mechanism in Coq, and prove the preservation of a certain property.

```
1 -module(fact_main).
  -export([fact/1]).
2
3
4
  fact(N) \rightarrow
     _ = spawn(factorial, factorial_system,
5
            [int2nat(N), self()]),
6
     receive
7
8
       {nat_msg, Result} \rightarrow
9
          io:fwrite("fact(~w) = ~w~n",
            [N, nat2int(Result)]);
10
11
         \rightarrow
          io:fwrite("error n")
12
13
    end.
```

Figure 18. Example: user code to execute factorial system

Furthermore, we like to provide bridge library between user code and extracted code for convenience, for example, nat2int and int2nat in Figure 18.

# 7. Related Work

Appl $\pi$  is a Coq library for modeling and verifying concurrent programs [2]. Actario is very inspired by Appl $\pi$ , for example, the definition of fairness, continuation passing style in actions and framework design. The main difference of Appl $\pi$  and Actario is that Appl $\pi$  adopts  $\pi$ -calculus for its concurrent computation basic, but Actario adopts the Actor model for its concurrent computation basic.

Musser and Varela[9] formalized the Actor model for the Athena theorem prover[5]. Within their formalization, maintaining the uniqueness of actor names is formally proved. However, one must manually specify a fresh name for each new actor. In contrast, the automatic actor naming mechanism in Actario eases the specification of complex systems. In addition, Actraio provides an extraction mechanism of runnable Erlang code.

Verdi is a framework for constructing and verifying faulttolerant distributed systems [14]. A system assumed no network failure is converted to the system which tolerates dropping packets, duplication of packets, and machine failure. One of the purposes of Actario is also to build and verify fault-tolerant distributed systems. We will introduce *supervisor* mechanism to achieve building fault-tolerant systems generally used in Erlang and Akka.

Tony Garnock-Jones, Sam Tobin-Hochstadt, and Matthias Felleisen give a formalization of the Actor model using Coq [8]. In this paper, the operational semantics is formalized so that transition is decidable. Due to this, it is difficult to apply the formalization to realistic concurrent systems.

# 8. Concluding Remarks

In this paper, we present Actario, a Coq framework for describing and verifying actor-based systems. Actario is designed to support implicit naming of actors. This simplifies the description of actor systems. We have formally proved that the underlying execution model provided in the framework satisfies important properties including name uniqueness, actor persistence and message persistence. The fact implies that a system described using Actario is guaranteed to have these actor properties.

Actario is currently under development and still does not provide convenient libraries of predicates, lemmas, tactics and so forth. Thus, verifying a user-defined actor system may involve a large amount of work. Providing such libraries should be included in the future work.

In addition, we like to extend Actario to support extended Actor models. For example, extensions that support highlevel synchronization mechanisms such as [6], coordination models[12], and reflective models such as [13].

# A. Labeled Transition Semantics in Actario

The full labeled transition semantics described in Section 3 is shown in Figure 19. The each of inductive constructors corresponds to each transitions of Figure 12.

## References

- [1] Actario. Actario: A framework for verifying actor based systems. https://github.com/amutake/actario.
- [2] R. Affeldt and N. Kobayashi. A Coq library for verification of concurrent programs. In *Fourth International Workshop on Logical Frameworks and Meta-Languages* (*LFM 2004*), volume 199 of *Electronic Notes in Theoretical Computer Science*, pages 17–32, 2008. URL http://www.sciencedirect.com/science/article/ pii/S1571066108000765.
- [3] G. Agha. Actors: A Model of Concurrent Computation in Distributed Systems. MIT Press, 1986. URL http:// mitpress.mit.edu/books/actors.
- [4] Akka. Akka. http://akka.io/.
- [5] K. Arkoudas. Athena. http://proofcentral.org/ athena.
- [6] J. De Koster, T. Van Cutsem, and T. D'Hondt. Domains: Safe sharing among actors. In Proceedings of the 2nd edition on Programming Systems, Languages and Applications based on Actors, Agents, and Decentralized Control Abstractions (AGERE!@SPLASH 2012), pages 11–22. ACM, ACM, 2012.
- [7] Erlang. Erlang programming language. http://www. erlang.org/.
- [8] T. Garnock-Jones, S. Tobin-Hochstadt, and M. Felleisen. The network as a language construct. In *Programming Languages* and Systems (ESOP 2014), volume 8410 of Lecture Notes in Computer Science, pages 473–492. Springer-Verlag, 2014. URL http://www.ccs.neu.edu/home/tonyg/ esop2014/.
- [9] D. R. Musser and C. A. Varela. Structured reasoning about actor systems. In Workshop on Programming based on Actors,

```
1 Reserved Notation "c1 '~(' t ')\rightsquigarrow' c2" (at level 60).
2 Inductive trans : label \rightarrow config \rightarrow config \rightarrow Prop :=
3 (* receive transition *)
  | trans_receive :
4
       \forall to from content f gen sendings_l sendings_r actors_l actors_r,
5
         (sendings_1 + Build_sending to from content :: sendings_r)
6
7
                     M (actors_l + Build_actor to (become (receive f)) gen :: actors_r)
8
            ~(Receive to from content)~>>
9
            (sendings_1 ++ sendings_r) ⋈ (actors_1 ++ Build_actor to (f content) gen :: actors_r)
  (* send transition *)
10
  | trans_send :
11
       \forall from to content cont gen sendings_l sendings_r actors_l actors_r,
12
         (sendings_l # sendings_r)
13
                     ▷ (actors_1 + Build_actor from (send to content cont) gen :: actors_r)
14
15
             ~(Send from to content)\rightsquigarrow
16
            (sendings_1 + Build_sending to from content :: sendings_r)
              M (actors_l + Build_actor from cont gen :: actors_r)
17
   (* new transition *)
18
19
   | trans_new :
20
       \forall parent behv cont gen sendings actors_l actors_r,
21
         sendings ⋈ (actors_1 + Build_actor parent (new behv cont) gen :: actors_r)
22
            ~(New (generated gen parent))~>>
           sendings \bowtie
23
              (Build_actor (generated gen parent) (become behv) 0 ::
24
25
             actors 1 ++
             Build_actor parent (cont (generated gen parent)) (S gen) ::
26
27
             actors r)
28 (* self transition *)
29
  trans_self :
       \forall me cont gen sendings actors_l actors_r,
30
         sendings \mathbf{i} (actors_l + Build_actor me (self cont) gen :: actors_r)
31
32
            ~(Self me)~→
33
           sendings ⋈ (actors_1 + Build_actor me (cont me) gen :: actors_r)
34 where "c1 '~(' t ')\rightsquigarrow' c2" := (trans t c1 c2).
```

Figure 19. Labeled Transition Semantics in Actario

Agents, and Decentralized Control (AGERE!@SPLASH 2013), pages 37–48. ACM, oct 2013. .

- [10] Scala. The Scala programming language. http:// scala-lang.org/.
- [11] M. Sirjani and M. M. Jaghoori. Ten years of analyzing actors: Rebeca experience. In G. Agha, O. Danvy, and J. Meseguer, editors, *Formal Modeling: Actors, Open Systems, Biological Systems*, volume 7000 of *Lecture Notes in Computer Science*, pages 20–56. Springer-Verlag, 2011.
- [12] C. Talcott, M. Sirjani, and S. Ren. Comparing three coordination models: Reo, ARC, and PBRD. Science of Computer Programming, 76(1):3–22, 2011.
- [13] T. Watanabe. Towards a compositional reflective architecture for actor-based systems. In Workshop on Programming based on Actors, Agents, and Decentralized Control (AGERE!@SPLASH 2013), pages 19–24. ACM, oct 2013.
- [14] J. R. Wilcox, D. Woos, P. Panchekha, Z. Tatlock, X. Wang, M. D. Ernst, and T. Anderson. Verdi: A framework for implementing and formally verifying distributed systems.

In Proceedings of the 36th ACM SIGPLAN Conference on Programming Language Design and Implementation, PLDI 2015, pages 357–368, New York, NY, USA, 2015. ACM. ISBN 978-1-4503-3468-6. URL http://doi.acm.org/ 10.1145/2737924.2737958.

[15] A. Yonezawa, J.-P. Briot, and E. Shibayama. Object-oriented concurrent programming in ABCL/1. In OOPSLA '86 Conference Proceedings on Object-Oriented Programming Systems, Languages and Applications, pages 258–268, 1986.